
Appendix A



# FACILITIES DEPARTMENT UPDATE

Robert Murray, P.E. Facilities Engineering Manager

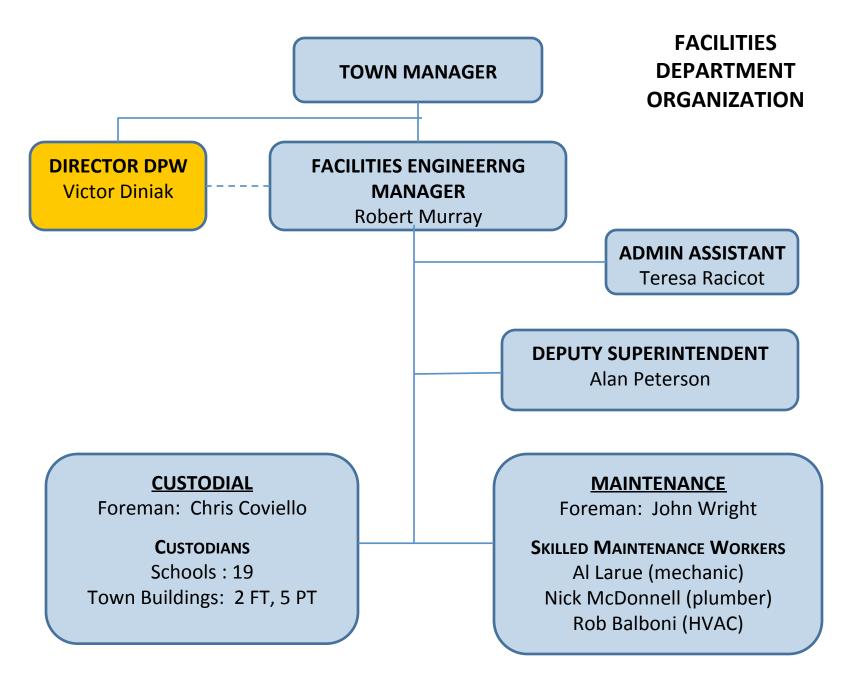
February 28, 2018

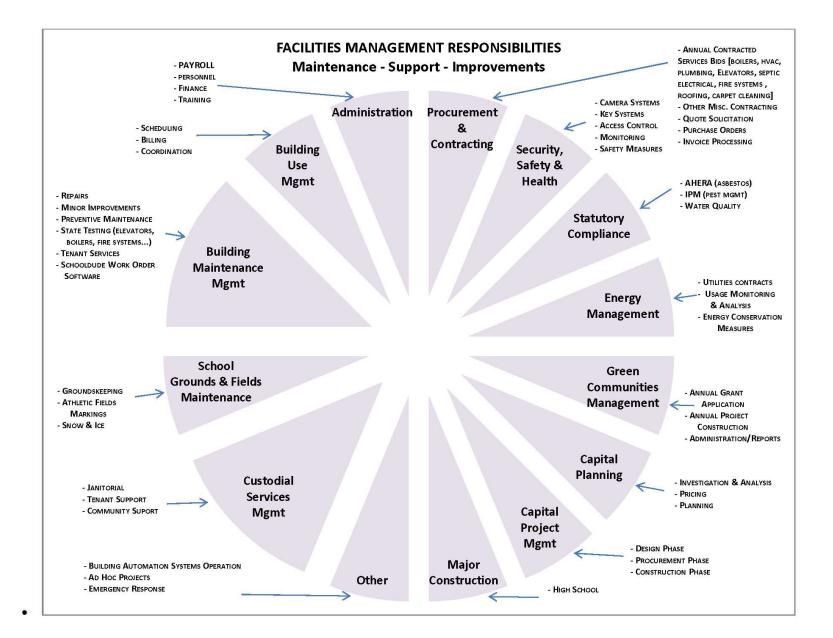






# FACILITIES DEPARTMENT BUILDING 273 CEDAR STREET3,100 SF: 5-BAY GARAGE + 3 OFFICES







2001 FORD F-350 1-TON DUMP/SANDER



2008 FORD TAURUS MINIVAN (DEP SUPERINTENDENT)



2016 FORD F-350 RACK BODY



2006 FORD F-450 TRASH TRUCK



2008 FORD F-250 (MAINTENANCE FOREMAN)



2006 FORD FREESTAR (CUSTODIAL FOREMAN)



2006 GMC BOX TRUCK w/ LIFT GATE



2007 TRACKLESS MTS TRACTOR



TRACTOR

2016 FORD TRANSIT VAN 1994 FORD



2012 FORD FLEX (FACILITY ENGINEER)

# **Building Maintenance**

- Schools
  - High School
  - Middle School
  - Cedar School
  - Center School
  - Sylvester School
  - Salmond School

- Municipal Buildings
  - Town Hall
  - JC Library
  - Stetson House
  - Fire Stations
  - Police Station
  - Senior Center
  - DPW Buildings
  - Water Dept Buildings
  - Forge Pond Park Pavilion
  - Fire Museum

### FY18 BUDGET

#### **Facilities Budget**

Payroll:	\$1,952,274
Expenses:	<u>\$1,720,876</u>
Total:	\$3,673,150

**Facilities Budget** 

Schools: \$2,383,694

Municipal: <u>\$1,289,456</u>

• Total: \$3,673,150

5115 - Salaries			5130 - Overtime		
5211 – Electricity	5212 – Gas		5340 - Telephone		
5230 – Building & Grounds Maintenance 5450 - Supplies					
5250 - Equipment Ma	aintenance	5319 – Contracted Services			

#### CUSTODIAL

#### **CONSTANT IMPROVEMENT**

- **1.Custodial Foreman**
- **2.Improved Methods** 
  - a. Modernized cleaning methods and floor care
  - b. Standardized & Controlled
- **3. Dedicated Work Force**

### Custodial






# Maintenance

- SchoolDude CMMS
- 1086 Work orders completed in Schools in 2017
- By Staff
- By Contractors

- Work during School
- Summer (10 weeks)
  - a. Paint classrooms, corridors & offices
  - b. Catch up on work orders
  - c. Room alterations
  - d. Continued grounds maintenance

# Sylvester Gym Noise Control Panels











#### Middle School Baseball Infield



#### **High School Improvements**





# Football Field

**New Press Box** 

#### Turf Field Maintenance



# Middle School Improvements

Bollards at Front Sidewalk

Upgrade Front Lobby



### Middle School Capital Improvements

Replace Asbestos Floor Tile

Upgrade Door Locks



#### 2017 Capital Article 25 \$64,000

Cedar: Kitchen Walk-in Reefer/Freezer Renovation



Middle: Replace Kitchen Serving Line



#### High School Auditorium Storage Room 2017 Capital Article 24, \$27,000



#### **GREEN COMMUNITIES – ENERGY CONSERVATION PROGRAM**

Green Communities Summary

Annual potential to \$250,000 in Grants for Energy Conservation Measures

Max Grant: \$100,000 per project

Plus ~ 20% more MassSave Incentives

Competitive (\$12 million pot); awards based on best ROI

2012-2017: 49 Grants, \$1.3 million (grants + incentives)

**Annual Cycle For Grants** 

- March: Submit grant application
- June: Award announcement by DOER
- Aug: DOER/Hanover contract signed
- Sept: Project contracts issued (Utility "Project Expeditor")
- **Oct-Jan: Project construction**
- Oct 5: First Quarterly Report due
- Dec 12: Annual Report due
- Jan 5: Second Quarterly Report due

Jan 26: Final Report due (projects must be completed and paid)

# Middle School Green Communities Improvements LED Lighting



#### GREEN COMMUNITIES GRANTS FOR 2017 - FINAL ACCOUNTING

	Energ	y Data	Financial Data				
Energy Conservation Measure (ECM) Description	Projected Annual Electricity Savings (kWh)	Projected Annual Natural Gas Savings (therms)	Projected Annual Cost Savings (\$)	Total Installed Cost (\$)	Green Community Grant (\$)	Utility Incentives (\$)	Hanover Net Cost (\$)
Salmond School - Storm Windows	65,079	0	9,762	22,321	14,834	8,136	0
Middle School - LED Lighting Conversion (Cafeteria, Kitchen, misc.)	33,376	0	5,006	29,812	22,742	7,070	о
Middle School - Retrocommissioning	14,492		2,408	41,595	41,595	0	0
High School - HVAC Energy Analytics Software	20,910	1,251	4,722	64,363	64,363	0	o
Fire HQ - LED Lighting Conversion	44,642	1,089	7,894	61,040	42,091	18,300	o
Police Dept - LED Lighting Conversion	1,231	1,142	1,453	40,975	29,215	11,760	o
Stipend for Project Engineering & Admin					9,355		
Totals:	179,730	3,482	31,245	260,106	224,195	45,266	0

### **Future Plans**

- Security: Camera Systems, Middle & Cedar
- Cedar School: Accommodations for Younger Student Body
- Cedar School Roof (MSBA)
- Cedar School Parking Lot
- Middle School Roof
- Clock Systems, Middle & Cedar

#### Thank You

